Vaisala Differential Pressure Transmitter PDT102



Vaisala Differential Pressure Transmitter PDT102 with process valve actuator and test jacks.

Features

- In-place system calibration and on-line monitoring without disturbing process tubes with optional process valve actuator and test jacks
- Ultrathin profile ideally suited for DIN rail mount reduces installation and calibration costs
- High accuracy, two options;
 0.25% or 0.50% of span designed for use in critical monitoring of cleanrooms for pharmaceutical, biotechnology, medical device and semiconductor controlled manufacturing environments
- Extremely robust MEMS silicon sensor technology provides very high accuracy, sensitivity, stability and durability
- NIST traceable 9 point calibration with certificate
- Front side accessible zero and span adjustment potentiometers

Operating Environment

Vaisala Differential Pressure
Transmitter PDT102 is a high
performance instrument designed
primarily for life science and high
technology cleanroom applications.
The front panel includes zero and
span adjustment potentiometers for
convenient adjustment. The PDT102
transmitter is ideal for incorporating
into the Vaisala Veriteq Continuous
Monitoring System to measure and
monitor the critical environmental
parameters as required in regulated
environments.

Performance

The PDT102 offers very high accuracy, sensitivity and stability with two options for accuracy, 0.25% or 0.50% of span providing a highly

reliable and repeatable measurement. The sensor uses a micro-machined, ultra-thin silicon diaphragm which provides inherent sensor repeatability and stability. The sensor enables precise measurement and control in high performance cleanrooms. The PDT102 transmitter is available with voltage output (3-wire) or current output (2-wire).

Available Options

Online monitoring of the PDT102 is simple using the optional process valve actuator and the front access test jacks. The front access test jacks provide online process reference signal or calibration signal without disconnecting power supply wiring. Measurements can be made using a standard multimeter.

Technical Data

Measurement ranges (bidirectional)

Performance

		±0.23 III 11 ₂ O
Overpressure		
proof pressure		0.7 bar
burst pressure		1.7 bar
static pressure		1.7 bar
Pressure type	differential, ga	uge, vacuum and compound
Accuracy	0.25 % span or 0.5 %	span, depending on choice
Repeatability		
for 0.25 % span accuracy		0.03 %
for 0.5 % span accuracy		0.05 %
Electrical resolution		1 x 10 ⁻⁴ span
Long-term stabilit	у	≤0.5 % span/year
Response time (10 90 %)		250 ms
Warm-up time		15 s
Compensated temperature range		+2+57 °C

Mounting position

Temperature dependence

error (zero adjustable) ≤0.25 %

Adjustments (front accessible)

zero $\pm 5 \%$ span span $\pm 3 \%$ span

Operating Environment

Operating temperature -29 ...+70 °C (-20.2 ...+158 °F) Storage temperature -40 ...+82 °C (-40 ...+179.6 °F)

Electromagnetic compatibility (EN 61326-1),

basic immunity test requirements

Note: If used in an electromagnetic field of 3 V/m, with narrow frequency area of 80 - 120 Mhz, it is possible that the current output of PDT102 can deviate max. 0.3% (with accuracy specified 0.25%).

Inputs and Outputs

Process connection	1/8 NPT female
	according to ANSI/ASME B1.20.1
Output signal	
2-wire	4 20 mA
3-wire	05 V
Operating voltage	12 36 VDC
Max.loop resistance	
for 4 20 mA	≤ (Supply voltage - 12V)/0.022 A
Supply current	
for 0 5 V output	max. 10 mA
for 4 20 mA output	max.20 mA
Electrical connection	Screw terminals, 12 22 AWG
	$(0.33 \text{ up to } 3.31 \text{ mm}^2)$

Mechanics

±50 Pa

(+35.6 ... +134.6 °F)

(reference 20 °C (68 °F))

±0.36 % / 10 K

Medium (measured gas)	clean and dry air, non-conducting
	and non-corrosive gases
Material	
process connection	brass
sensor element	silicon, aluminium, glass
case	Polycarbonate, glass filled (UL94-V-1)
Mounting	DIN rail types EN 50022, EN 50035
	and EN 50045
Housing classification	IP30
Weight	0.16 kg

Dimensions

Dimensions in mm

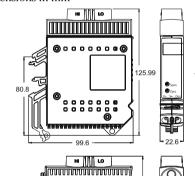


Figure 1

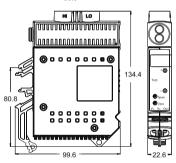
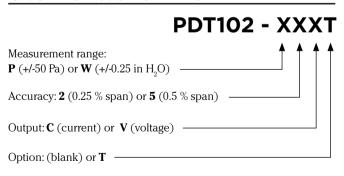


Figure 2 with Process Valve Actuator and Test Jacks

Order Information for PDT102







Ref. B211083EN-B ©Vaisala 2011
This material is subject to copyright protection, with all copyrights retained by Vaisala and its individual partners. All rights reserved. Any logos and/or product names are trademarks of Vaisala or its individual partners. The reproduction, transfer, distribution or storage of information contained in this brochure in any form without the prior written consent of Vaisala is strictly prohibited. All specifications — technical included — are subject to change without potice.